# ECONOMY WEATHERPROOF LED BATTEN

DESIGNED FOR DAMP, DUSTY, AND HUMID AREAS

1

1.9





H




## IDEAL FOR CARPARKS, SHOPPING CENTRES, STAIRWELLS, INDUSTRIAL SITES AND GENERAL SECURITY LIGHTING.

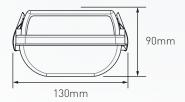
## SPECIFICATIONS

- Ideal alternative for T5 equivalents
- Available in 2 foot, 4 foot or 5 foot options
- 4,000K LED colour temperature
- CRI > 80
- 50,000 hours L70
- IP65 Weatherproof
- IK08 Impact Resistant

- Stainless steel hinging diffuser clips
- Polycarbonate body and diffuser
- Large terminal block for ease of installation
- Dedicated LED Engine for optimum light output and distribution
- Quick release gear tray toggles for ease of maintenance

## DIMENSIONS



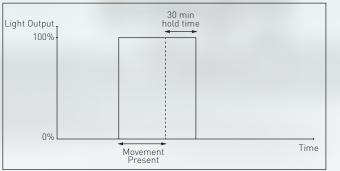




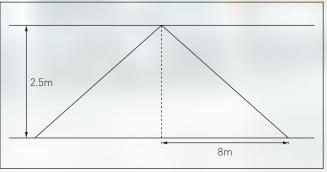


## FURTHER ENERGY SAVINGS WITH INTEGRATED MICROWAVE ON/OFF SENSOR OPTIONS

## ON/OFF SE<mark>NSOR FUNCTION</mark>



## DETECTION RANGE



## EMERGENCY LIGHTING OPTIONS

## Advantages of Lithium-ion models

- iSmart<sup>™</sup> temperature sensing technology for the LIION battery
- Electronics designed to lengthen the life of the battery, minimising maintenance costs
- Environmentally friendly battery

## Galaxy emergency models

- Embedded Bluetooth for smart device connectivity
- Wireless Low Power Wide Area Network type of communications utilising the LoRa platform
- LoRa communication to maximise reliability, coverage and infiltration







#### MAINS MODELS

Cat No	Description	Lumens	Wattage
659608	Economy WP LED Batten L6		
659608D	Economy WP LED Batten L6 DALI	2,100lm	23W
659609	Economy WP LED Batten L6 with ON/OFF MW Sensor		
659610	Economy WP LED Batten L12		
659610D	Economy WP LED Batten L12 DALI	4,600lm	49W
659611	Economy WP LED Batten L12 with ON/OFF MW Sensor		
659612	Economy WP LED Batten L15		
659612D	Economy WP LED Batten L15 DALI	5,700lm	56W
659613	Economy WP LED Batten L15 with ON/OFF MW Sensor		

#### EMERGENCY STANDALONE MODELS

Cat No	Description	Lumens	Wattage	C0/C180	C90
659526LI	Economy WP LED Batten L6	2,100lm	26W	D63	C125
659527LI	Economy WP LED Batten L6 with ON/OFF MW Sensor				
659528LI	Economy WP LED Batten L12	4,600lm	56W	D160	D100
659529LI	Economy WP LED Batten L12 with ON/OFF MW Sensor				
659530LI	Economy WP LED Batten L15	5,700lm	66W	D250	D125
659531LI	Economy WP LED Batten L15 with ON/OFF MW Sensor				

#### **EMERGENCY GALAXY MODELS**

Cat No	Description	Lumens	Wattage	C0/C180	C90
659102LI	Economy WP LED Batten L6	2,100lm	26W	D63	C125
659103LI	Economy WP LED Batten L6 with ON/OFF MW Sensor				
659104LI	Economy WP LED Batten L12	4,600lm	56W	D160	D100
659105LI	Economy WP LED Batten L12 with ON/OFF MW Sensor				
659106LI	Economy WP LED Batten L15	5,700lm	66W	D250	D125
659107LI	Economy WP LED Batten L15 with ON/OFF MW Sensor				

Legrand is an active member of









Legrand Australia 1300 369 777 www.legrand.com.au

Legrand New Zealand 0800 476 009 www.legrand.co.nz